

Manufacturer/Supplier:				
WUXI DONGLIN SCI&TECH DEVELOPMENT CO., LTD				
Address: A1-203 Mingpin CityII,No.8 Xihudong Road.Liangxi District				
Wuxi Jiangsu Province, China				
TELE: 86-510-82732223 FAX: 86-510-82720101-			86-510-82720101-8014	
Web : <u>www.dldevelop.com</u>				
Email: info@dldevelop.com.cn service@dldevelop.com.cn				
Product name:	Rabbit anti-Factor XIII B Antibody			
Catalog:	DL93637A			
Synonyms:	Coagulation factor XIII B chain; Fibrin-stabilizing			
	factor B subun	it; Protein-gl	utamine	
	gamma-glutam	yltransferase	B chain;	
	Transglutamina	ase B chain		
Immunogen:	KLH-conjugated synthetic peptide encompassing a			
	sequence withi	n the N-term	region of human Factor	
	XIII B. The ex	act sequence	is proprietary.	
Form: Liquid		Concentra	ation: 1mg/mL	
Size: 100 ul/50 ul		Host: Rab	bit	
Reactivity: Human, Mouse		Application	on: WB, IF/IC	
·		••		



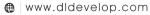
**Clonality:** Polyclonal

**Dilution:** WB (1/500 - 1/1000), IF/IC (1/100 - 1/500)


Entrez Gene:	2165/14060
SwissProt:	P05160/Q07968
Purification:	The antibody was purified by immunogen affinity chromatography.
Buffer:	Liquid in 0.42% Potassium phosphate, 0.87% Sodium chloride, pH 7.3, 30% glycerol, and 0.01% sodium azide.

## **WB description:**

Western blot analysis of Factor XIII B expression in HEK293T (A), NIH3T3 (B) whole cell lysates.

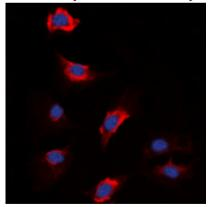


## **DEVELOP**.



## **IF/ICC description:**

Immunofluorescent analysis of Factor XIII B staining in HEK293T cells. Formalin-fixed cells were permeabilized with 0.1% Triton X-100 in TBS for 5-10 minutes and blocked with 3% BSA-PBS for 30 minutes at room temperature. Cells were probed with the primar



## Storage:



Store at -20°C. Avoid repeated freeze / thaw cycles.

